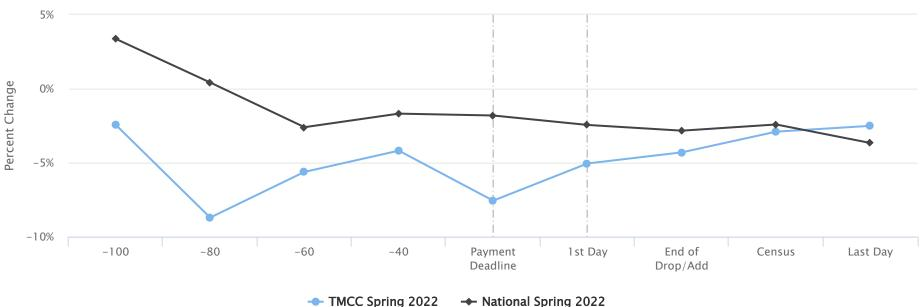


Executive Report for Dr. Karin Hilgersom TRUCKEE MEADOWS COMMUNITY COLLEGE

Key National Benchmarks – Where Does Your Institution Stand?

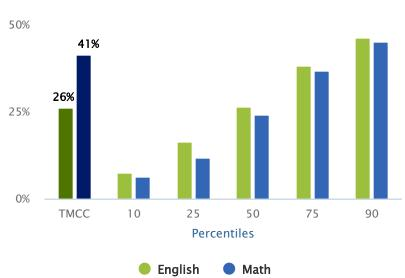
Thank you for participating in the National Community College Benchmark Project in 2021. This year's report selects a few key data for your institution compared to the national benchmarks, including newly added data showing your Spring 2022 enrollment against national trends. The full NCCBP report, available online, contains more than 150 additional benchmarks, which are collectively intended to support your planning, assessment, peer comparisons and strategic decision-making activities.



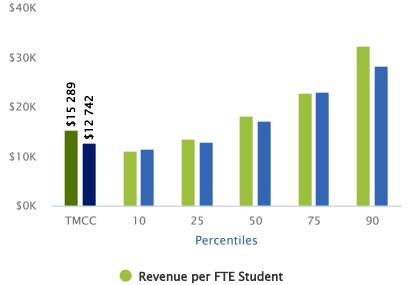
Enrolled Student Credit Hours (SCH) by Days from Census - Percent Change

→ National Spring 2022

The percentage change of student credit hours between Spring 2021 enrollment compared to Spring 2022 enrollment over the period of 100 days prior to and throughout until the college's census day.



Early Momentum Metrics Percentage of First-time Students Completing Gateway Courses



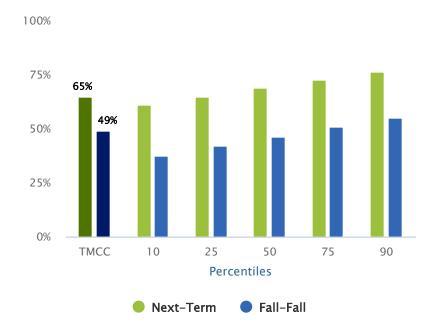
• Expenses per FTE Student

The percentage of first-time students from Fall 2020 completing gateway courses in English Comp I/II and Math by the end of Spring 2021 term.

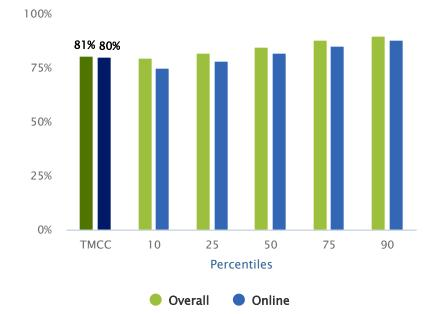
Total revenues per FTE (full-time equivalent) student and Total Expenditures per FTE (full-time equivalent) student for Fiscal Year 2021.

Revenue and Expenses per FTE Student

Persistence Rate



Completer Success Rate



The persistence rate is the percent of Fall 2020 credit students, both full- and part-time, who return to the campus for the next term (usually Spring 2021), or for the next Fall term (Fall 2021). This metric excludes students who graduated or completed certificates in the time frame.

The percent of students who received grades of A, B, C, or Pass in their courses in Fall 2020.

Strengths

The following benchmarks are where your community college performed at its best. The benchmark is followed by the percent rank for your institution.

- 1. % of Distance Learning Credit Hours of Total Credit Hours Your Rank - 91st Percentile
- Tuition and Fees as Percentage of Median Service Area Income Your Rank - 11th Percentile (Low is better)
- 3. Credit Momentum Rate 6 credits in 1 semester Your Rank - 88th Percentile

Opportunities for Improvement

The following benchmarks are where your community college may need improvement. The benchmark is followed by the percent rank for your institution.

- % of Students that Received a Passing Grade of those that Completed College Algebra Your Rank - 9th Percentile
- 2. CCSSE Student-Faculty Interaction Benchmark Mean Your Rank - 10th Percentile
- Student/Advising Staff Ratio
 Your Rank 90th Percentile (Low is better)

- 4. Gateway Momentum Rate Math Your Rank - 86th Percentile
- 5. Gateway Momentum Rate Comp I/II & Math Your Rank - 82nd Percentile

 4. % of Part-Time, First-Time Students that Completed in Three Years
 Your Rank - 12th Percentile

More Information

Find more information on the NCCBP by visiting our website **NCCBP.org** or by calling or emailing the Benchmark Institute.

Johnson County Community College 12345 College Blvd. Overland Park, KS 66210 913-469-3831 E-mail: michelletaylor@jccc.edu Twitter: @EdBenchmark

