TMCC Campus Climate Survey 2017 Results

Total Number of Employees: 1449
Total Number of Responses: 367

Table of Contents

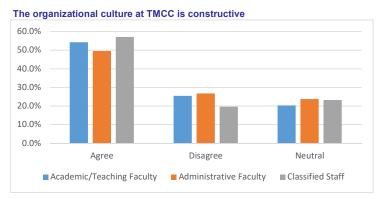
Q1.	Flow of communication and sense of direction
Q2.	Attitudes and practices
Q3.	Overall (general statements)
Q4.	TMCC's Faculty Senate
Q5.	TMCC's Classified Council

- Q6. TMCC's President
- Q7. TMCC's President's Cabinet
- Q9. Conditions of employment at TMCC

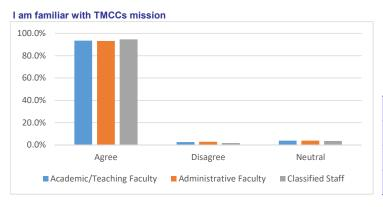
General questions and demographics

- Q10. Length of affiliation with TMCC
- Q12. Type of position
- Q13. Employment status
- Q14. Number of years at TMCC
- Q15. Ethnicity
- Q16. Gender

Q1. The following are statements regarding the flow of communication and overall sense of direction at TMCC. Please indicate the extent to which you agree or disagree.



	Agree	Disagree	Neutral
Academic/Teaching Faculty	54.2%	25.5%	20.3%
Administrative Faculty	49.5%	26.7%	23.8%
Classified Staff	57.1%	19.6%	23.2%
Total	53.2%	24.8%	21.9%

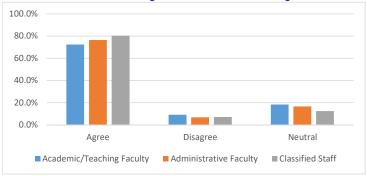


	Agree	Disagree	Neutral
Academic/Teaching Faculty	93.5%	2.6%	3.9%
Administrative Faculty	93.1%	2.9%	3.9%
Classified Staff	94.6%	1.8%	3.6%
Total	93.6%	2.6%	3.9%

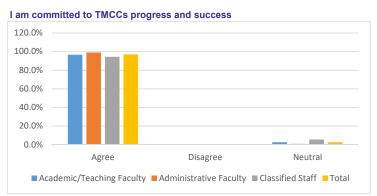


	Agree	Disagree	Neutral
Academic/Teaching Faculty	62.7%	14.4%	22.9%
Administrative Faculty	62.7%	16.7%	20.6%
Classified Staff	64.3%	12.5%	23.2%
Total	63.0%	14.8%	22.2%

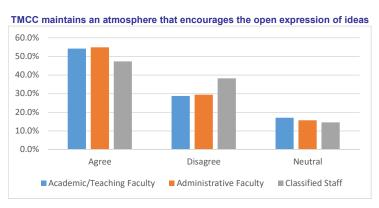
TMCC is committed to assessing its effectiveness at achieving its educational mission



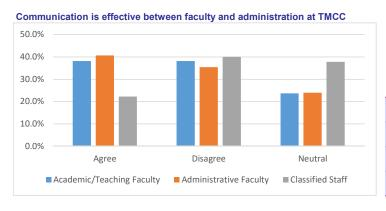
	Agree	Disagree	Neutral
Academic/Teaching Faculty	72.4%	9.2%	18.4%
Administrative Faculty	76.5%	6.9%	16.7%
Classified Staff	80.4%	7.1%	12.5%
Total	75.2%	8.1%	16.8%



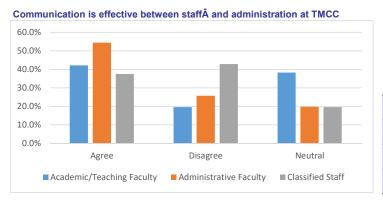
	Agree	Disagree	Neutral
Academic/Teaching Faculty	96.7%	0.7%	2.6%
Administrative Faculty	99.0%		1.0%
Classified Staff	94.5%		5.5%
Total	97.1%	0.3%	2.6%



	Agree	Disagree	Neutral
Academic/Teaching Faculty	54.2%	28.8%	17.0%
Administrative Faculty	54.9%	29.4%	15.7%
Classified Staff	47.3%	38.2%	14.5%
Total	53.2%	30.6%	16.1%

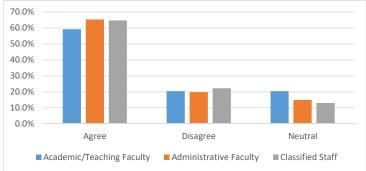


	Agree	Disagree	Neutral
Academic/Teaching Faculty	38.2%	38.2%	23.7%
Administrative Faculty	40.6%	35.4%	24.0%
Classified Staff	22.2%	40.0%	37.8%
Total	36.5%	37.5%	25.9%



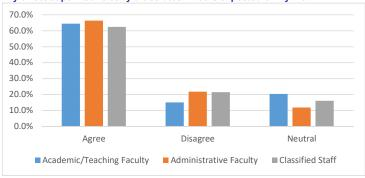
	Agree	Disagree	Neutral
Academic/Teaching Faculty	42.2%	19.5%	38.3%
Administrative Faculty	54.5%	25.7%	19.8%
Classified Staff	37.5%	42.9%	19.6%
Total	45.6%	26.3%	28.1%

I get good ideas about how to improve my work from the person(s) to whom I report



	Agree	Disagree	Neutral
Academic/Teaching Faculty	59.2%	20.4%	20.4%
Administrative Faculty	65.3%	19.8%	14.9%
Classified Staff	64.8%	22.2%	13.0%
Total	62.2%	20.5%	17.3%

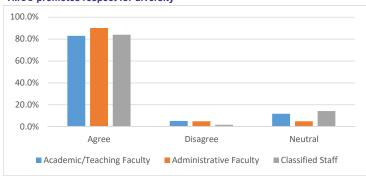
My direct supervisor clearly articulates what is expected of my work



	Agree	Disagree	Neutral
Academic/Teaching Faculty	64.5%	15.1%	20.4%
Administrative Faculty	66.3%	21.8%	11.9%
Classified Staff	62.5%	21.4%	16.1%
Total	64.7%	18.4%	16.8%

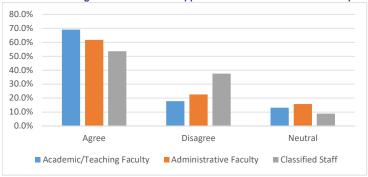
Q2. The following are statements pertaining to attitutes and practices at TMCC. Please indicate the extent to which you agree or disagree with each of the following.





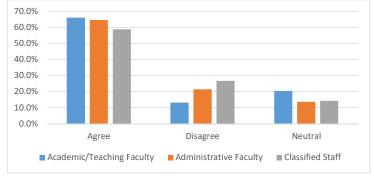
	Agree	Disagree	Neutral
Academic/Teaching Faculty	83.0%	5.2%	11.8%
Administrative Faculty	90.2%	4.9%	4.9%
Classified Staff	83.9%	1.8%	14.3%
Total	85.5%	4.5%	10.0%

There is a working environment that supports collaboration and shared responsibilities among employees



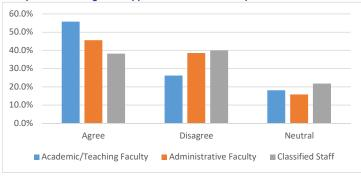
	Agree	Disagree	Neutral
Academic/Teaching Faculty	69.1%	17.8%	13.2%
Administrative Faculty	61.8%	22.5%	15.7%
Classified Staff	53.6%	37.5%	8.9%
Total	63.9%	22.9%	13.2%

Adequate training is available to me to improve my job-related knowledge and skills



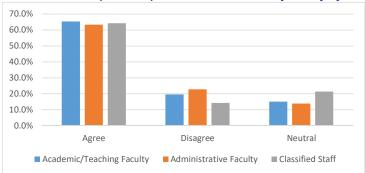
	Agree	Disagree	Neutral
Academic/Teaching Faculty	66.2%	13.2%	20.5%
Administrative Faculty	64.7%	21.6%	13.7%
Classified Staff	58.9%	26.8%	14.3%
Total	64.4%	18.4%	17.2%

Adequate mentoring and support are available to help me advance within TMCC



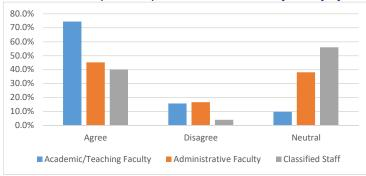
	Agree	Disagree	Neutral
Academic/Teaching Faculty	55.7%	26.2%	18.1%
Administrative Faculty	45.5%	38.6%	15.8%
Classified Staff	38.2%	40.0%	21.8%
Total	49.2%	32.8%	18.0%

There is an effective process in place for the evaluation of my work by my immediate supervisor



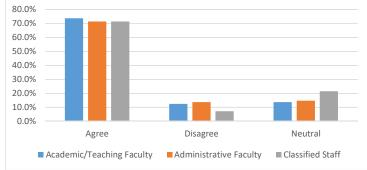
	Agree	Disagree	Neutral
Academic/Teaching Faculty	65.4%	19.6%	15.0%
Administrative Faculty	63.4%	22.8%	13.9%
Classified Staff	64.3%	14.3%	21.4%
Total	64.5%	19.7%	15.8%

There is an effective process in place for the evaluation of my work by my students



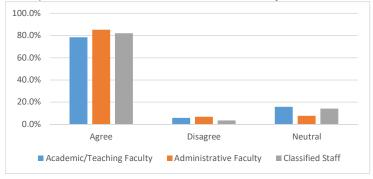
	Agree	Disagree	Neutral
Academic/Teaching Faculty	74.5%	15.7%	9.8%
Administrative Faculty	45.2%	16.7%	38.1%
Classified Staff	40.0%	4.0%	56.0%
Total	65.0%	14.5%	20.5%

I have the necessary tools and equipment to do high quality work efficiently



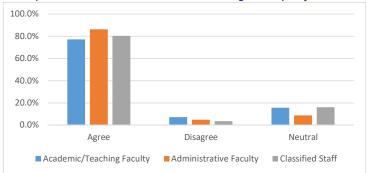
	Agree	Disagree	Neutral
Academic/Teaching Faculty	73.9%	12.4%	13.7%
Administrative Faculty	71.6%	13.7%	14.7%
Classified Staff	71.4%	7.1%	21.4%
Total	72.7%	11.9%	15.4%

TMCC provides a social climate that is sensitive to diversity



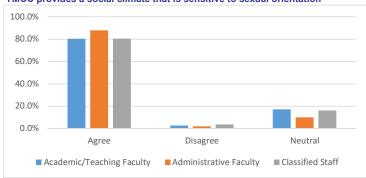
	Agree	Disagree	Neutral
Academic/Teaching Faculty	78.4%	5.9%	15.7%
Administrative Faculty	85.3%	6.9%	7.8%
Classified Staff	82.1%	3.6%	14.3%
Total	81.4%	5.8%	12.9%

TMCC provides a social climate that is sensitive to gender equality



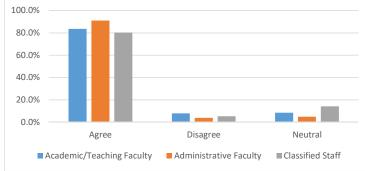
	Agree	Disagree	Neutral
Academic/Teaching Faculty	77.1%	7.2%	15.7%
Administrative Faculty	86.3%	4.9%	8.8%
Classified Staff	80.4%	3.6%	16.1%
Total	80.7%	5.8%	13.5%

TMCC provides a social climate that is sensitive to sexual orientation



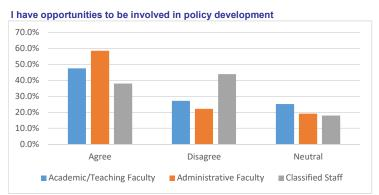
	Agree	Disagree	Neutral
Academic/Teaching Faculty	80.3%	2.6%	17.1%
Administrative Faculty	88.0%	2.0%	10.0%
Classified Staff	80.4%	3.6%	16.1%
Total	82.8%	2.6%	14.6%

I feel safe on campus

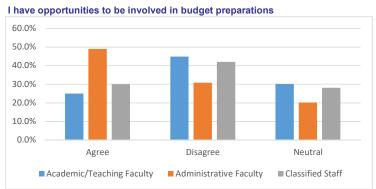


	Agree	Disagree	Neutral
Academic/Teaching Faculty	83.6%	7.9%	8.6%
Administrative Faculty	91.2%	3.9%	4.9%
Classified Staff	80.4%	5.4%	14.3%
Total	85.5%	6.1%	8.4%

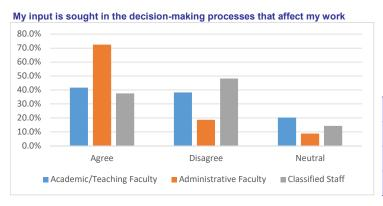
Q3. Overall (general statements). Please indicate the extent to which you agree or disagree.



	Agree	Disagree	Neutral
Academic/Teaching Faculty	47.6%	27.2%	25.2%
Administrative Faculty	58.6%	22.2%	19.2%
Classified Staff	38.0%	44.0%	18.0%
Total	49.7%	28.4%	22.0%

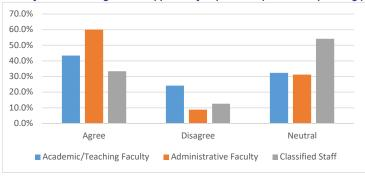


			l
	Agree	Disagree	Neutral
Academic/Teaching Faculty	25.0%	44.9%	30.1%
Administrative Faculty	48.9%	30.9%	20.2%
Classified Staff	30.0%	42.0%	28.0%
Total	33.9%	39.6%	26.4%



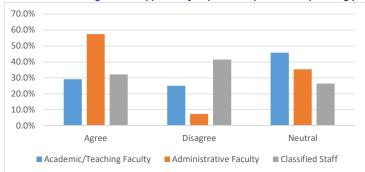
	Agree	Disagree	Neutral
Academic/Teaching Faculty	41.6%	38.3%	20.1%
Administrative Faculty	72.5%	18.6%	8.8%
Classified Staff	37.5%	48.2%	14.3%
Total	51.1%	33.6%	15.3%

Faculty members are given the opportunity to provide input into the planning process



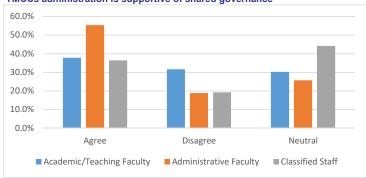
	Agree	Disagree	Neutral
Academic/Teaching Faculty	43.4%	24.1%	32.4%
Administrative Faculty	60.0%	8.8%	31.3%
Classified Staff	33.3%	12.5%	54.2%
Total	47.8%	18.1%	34.1%

Classified staff are given the opportunity to provide input into the planning process



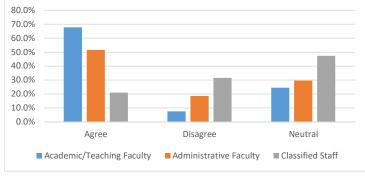
	Agree	Disagree	Neutral
Academic/Teaching Faculty	29.2%	25.0%	45.8%
Administrative Faculty	57.4%	7.4%	35.3%
Classified Staff	32.1%	41.5%	26.4%
Total	38.7%	23.5%	37.8%

TMCCs administration is supportive of shared governance



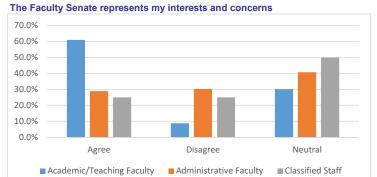
	Agree	Disagree	Neutral
Academic/Teaching Faculty	37.9%	31.7%	30.3%
Administrative Faculty	55.4%	18.8%	25.7%
Classified Staff	36.5%	19.2%	44.2%
Total	43.6%	25.2%	31.2%





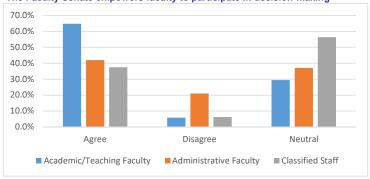
	Agree	Disagree	Neutral
Academic/Teaching Faculty	67.8%	7.5%	24.7%
Administrative Faculty	51.6%	18.7%	29.7%
Classified Staff	21.1%	31.6%	47.4%
Total	56.0%	14.5%	29.5%

Q4. TMCC's Faculty Senate. Please indicate the extent to which you agree or disagree.



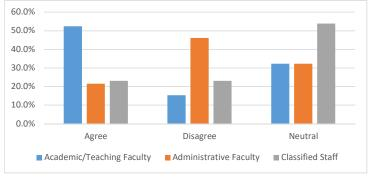
	Agree	Disagree	Neutral
Academic/Teaching Faculty	61.0%	8.8%	30.1%
Administrative Faculty	28.9%	30.3%	40.8%
Classified Staff	25.0%	25.0%	50.0%
Total	47.8%	17.1%	35.1%





	Agree	Disagree	Neutral
Academic/Teaching Faculty	64.7%	5.9%	29.4%
Administrative Faculty	42.0%	21.0%	37.0%
Classified Staff	37.5%	6.3%	56.3%
Total	54.9%	11.2%	33.9%

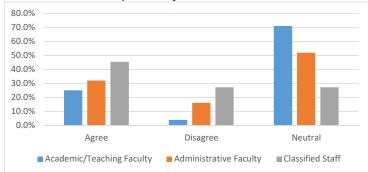
I effectively participate in the Faculty Senate committees



	Agree	Disagree	Neutral
Academic/Teaching Faculty	52.4%	15.3%	32.3%
Administrative Faculty	21.5%	46.2%	32.3%
Classified Staff	23.1%	23.1%	53.8%
Total	40.6%	25.7%	33.7%

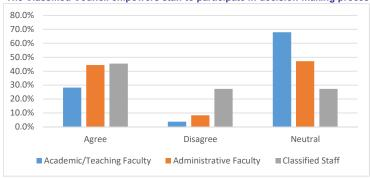
Q5. TMCC's Classified Council. Please indicate the extent to which you agree or disagree.





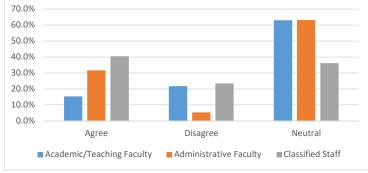
	Agree	Disagree	Neutral
Academic/Teaching Faculty	25.0%	3.8%	71.2%
Administrative Faculty	32.0%	16.0%	52.0%
Classified Staff	45.5%	27.3%	27.3%
Total	34.8%	15.9%	49.2%

The Classified Council empowers staff to participate in decision-making process



	Agree	Disagree	Neutral
	Agree	Disagree	Neutrai
Academic/Teaching Faculty	28.3%	3.8%	67.9%
Administrative Faculty	44.4%	8.3%	47.2%
Classified Staff	45.5%	27.3%	27.3%
Total	38.9%	13.9%	47.2%

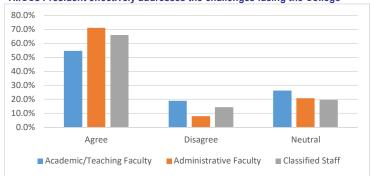
I effectively participate in the Classified Council committees



	Agree	Disagree	Neutral
Academic/Teaching Faculty	15.2%	21.7%	63.0%
Administrative Faculty	31.6%	5.3%	63.2%
Classified Staff	40.4%	23.4%	36.2%
Total	28.6%	19.6%	51.8%

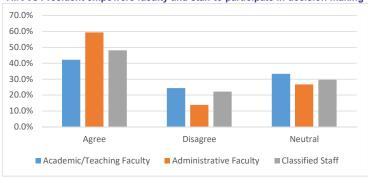
Q6. TMCC's President. Please indicate the extent to which you agree or disagree.





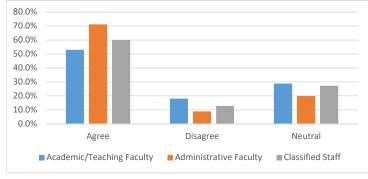
	Agree	Disagree	Neutral
Academic/Teaching Faculty	54.7%	18.9%	26.4%
Administrative Faculty	71.3%	7.9%	20.8%
Classified Staff	66.1%	14.3%	19.6%
Total	62.3%	14.4%	23.3%

TMCCs President empowers faculty and staff to participate in decision-making



	Agree	Disagree	Neutral
Academic/Teaching Faculty	42.2%	24.5%	33.3%
Administrative Faculty	59.4%	13.9%	26.7%
Classified Staff	48.1%	22.2%	29.6%
Total	49.0%	20.5%	30.5%

TMCCs President provides effective leadership for TMCC

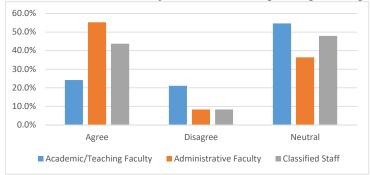


	Agree	Disagree	Neutral
Academic/Teaching Faculty	53.0%	18.1%	28.9%
Administrative Faculty	71.3%	8.9%	19.8%
Classified Staff	60.0%	12.7%	27.3%
Total	60.3%	14.1%	25.6%

Q7. TMCC's President's Cabinet. Please indicate the extent to which you agree or disagree.

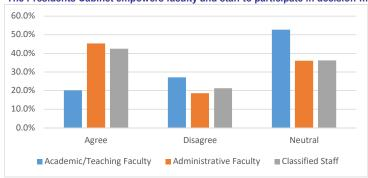
TMCC's President's Cabinet is authorized under TMCC's Bylaws for the purpose of coordinating efforts and generating recommendations on matters of institutional mission and College policy. The Cabinet membership is made up of representatives from all constituent groups of the College: faculty, students, classified and administration.





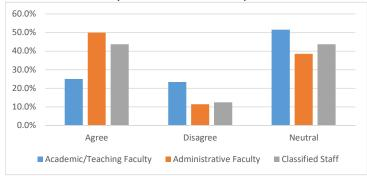
	Agree	Disagree	Neutral
Academic/Teaching Faculty	24.2%	21.1%	54.7%
Administrative Faculty	55.2%	8.3%	36.5%
Classified Staff	43.8%	8.3%	47.9%
Total	38.6%	14.3%	47.1%

The Presidents Cabinet empowers faculty and staff to participate in decision-making



	Agree	Disagree	Neutral
Academic/Teaching Faculty	20.2%	27.1%	52.7%
Administrative Faculty	45.4%	18.6%	36.1%
Classified Staff	42.6%	21.3%	36.2%
Total	33.0%	23.1%	44.0%

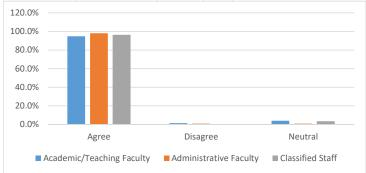
The Presidents Cabinet provides effective leadership for TMCC



	Agree	Disagree	Neutral
Academic/Teaching Faculty	25.0%	23.4%	51.6%
Administrative Faculty	50.0%	11.5%	38.5%
Classified Staff	43.8%	12.5%	43.8%
Total	37.1%	17.3%	45.6%

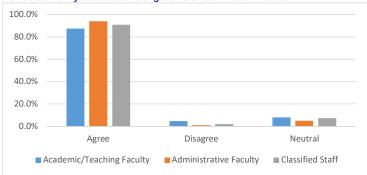
Q9. The next set of questions concerns your overall satisfaction with the conditions of your employment at TMCC and your future plans. Please indicate the extent to which you agree or disagree with each of the following.

I understand my contractual obligations regarding code of conduct and ethical behavior



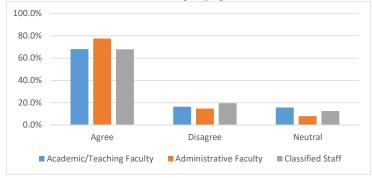
	Agree	Disagree	Neutral
Academic/Teaching Faculty	94.8%	1.3%	3.9%
Administrative Faculty	98.0%	1.0%	1.0%
Classified Staff	96.4%		3.6%
	96.1%	1.0%	2.9%

I understand my contractual obligations on conflict of interest



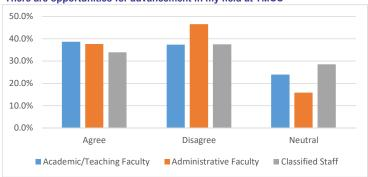
	Agree	Disagree	Neutral
Academic/Teaching Faculty	87.5%	4.6%	7.9%
Administrative Faculty	94.1%	1.0%	4.9%
Classified Staff	90.9%	1.8%	7.3%
Total	90.3%	2.9%	6.8%

I am satisfied with the conditions of my employment at TMCC



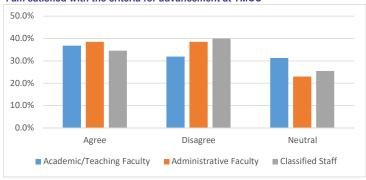
	Agree	Disagree	Neutral
Academic/Teaching Faculty	68.0%	16.3%	15.7%
Administrative Faculty	77.5%	14.7%	7.8%
Classified Staff	67.9%	19.6%	12.5%
Total	71.1%	16.4%	12.5%

There are opportunities for advancement in my field at TMCC



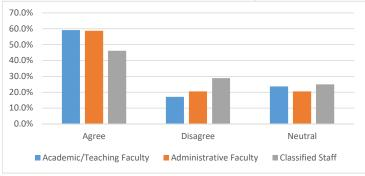
	Agree	Disagree	Neutral
Academic/Teaching Faculty	38.7%	37.3%	24.0%
Administrative Faculty	37.6%	46.5%	15.8%
Classified Staff	33.9%	37.5%	28.6%
Total	37.5%	40.4%	22.1%

I am satisfied with the criteria for advancement at TMCC



	Agree	Disagree	Neutral
Academic/Teaching Faculty	36.8%	31.9%	31.3%
Administrative Faculty	38.5%	38.5%	22.9%
Classified Staff	34.5%	40.0%	25.5%
Total	36.9%	35.6%	27.5%
Total	00.070	30.070	27.070

I am provided with opportunities for professional recognition at TMCC



	Agree	Disagree	Neutral
Academic/Teaching Faculty	59.2%	17.1%	23.7%
Administrative Faculty	58.8%	20.6%	20.6%
Classified Staff	46.2%	28.8%	25.0%
Total	56.9%	20.3%	22.9%

	Percent
Leave in the near future & retire elsewhere	7.1
Work several years & retire elsewhere	9.3
Work until I retire	69.5
Other	14.1
Total	100.0

Q12. Which of the following best describes your current position:

	Percent
Academic/Teaching Faculty	49.2
Administrative Faculty	32.8
Classified Staff	18.0
Total	100.0

Q13. What is your current employment status?

	Percent
Full-time	81.4
Part-time	18.6
Total	100.0

Q14. How many years have you worked at TMCC?

	Percent
5 to 10 years	21.9
Fewer than 5 years	34.7
More than 10 years	43.4
Total	100.0

Q15. What is your race / ethnic background?

	Percent
American Indian / Alaska Native	1.0
Asian / Pacific Islander	1.3
Black / African American	0.3
Hispanic / Latino	7.7
Two or more races	1.3
White / Caucasian	61.7
Prefer not to disclose	26.7
Total	100.0

Q16. I gender identify as:

	Percent
Man	27.0
Non-Binary	0.6
Prefer not to disclose	20.6
Woman	51.8
Total	100.0